VALUE PLUS series



America's Favorite Garage Doors®



VALUE PLUS series

Improve your home's appearance and energy efficiency with a Clopay Value Plus Series insulated garage door. Available in 24 or 25 gauge steel with polystyrene insulation in 1-5/16" or 7/8" thicknesses, Value Plus Series models offer moderate insulating R-values, strength and security, as well as quiet operation and a beautiful appearance. Choose from two panel styles, many color options and a wide range of decorative window options to create a door that fits your budget and enhances your home's curb appeal.

2-LAYER CONSTRUCTION

1-5/16" or 7/8" polystyrene insulation provides comfort, energy efficiency and quiet operation in every season.

- Tongue-and-groove/shiplap section joints help seal out wind, rain and snow.
- Replaceable bottom weatherseal in a rust-proof aluminum retainer helps prevent elements from entering garage.
- Patented Safe-T-Bracket® helps prevent serious injury that could occur if the bottom bracket were removed with the garage door closed and under tension.
- Nylon rollers are smooth and quiet.
- Galvanized steel hinges are durable, reliable and secure.
- Inside/outside step plates and grip handles make doors easy and safe to operate.



Tongue-and-Groove Section Joints

Shiplap Section Joints



T42S short panel T42L long panel



T41S short panel T41L long panel



T52S short panel T52L long panel



T51S short panel T51L long panel



1500 short panel 76V long panel














*Calculated door section R-value is in accordance with DASMA TDS-163.



DETAIL



Deep panel edging and natural embossed woodgrain texture improve appearance close-up and from the curb.

STYLE



Traditional Short

Complements homes with traditional styling. Models T42S, T41S, T52S, T51S and 1500.



Traditional Long

Ideal for ranch style homes. Models T42L, T41L, T52L, T51L and 76V.



COLORS



- Exterior steel on standard color doors has a natural woodgrain texture.
- Doors can be painted to match the home's exterior using a high-quality latex exterior paint.
 Do not use oil-based paint.

STEP PLATE/LIFT HANDLE



Color-matched exterior step plate/lift handles are durable, attractive and allow for safe opening and closing of your door.

CUSTOM PAINT OPTION



Color Blast™ offers more than 1,500 Sherwin-Williams® color options to complement your home. Clopay's durable two-part paint system has been thoroughly tested and is backed by a five-year warranty.

RUST-PREVENTION SYSTEM



Steel skins are protected through a tough, layered coating system, including a hot-dipped galvanized layer, a protective metal oxide pretreatment and a baked-on primer and top coat.



WARRANTIES

LIMITED
LIFE
WARRANTY

ARRANTY WARRANTY

Models T42, T41

Models T52, T51, 1500, 76V

PAINT SYSTEM

LIMITED

25YR


LIMITED 10 YR WARRANTY

LIMITED

3 YR
WARRANTY

All Models

All Models



A FOCUS ON ALCEN

Clopay is committed to designing, manufacturing and distributing garage doors that enhance the beauty, safety and value of your home while minimizing the impact on the environment.

The Value Plus Series helps conserve natural resources by providing a durable, reliable, low-maintenance door. Steel doors and hardware are impervious to moisture and will not rot, warp or crack, and the steel used in Clopay's doors is made from over 75% recycled content. All Clopay doors are made in the U.S., minimizing shipping, damage and handling. For more details on Clopay's green practices, visit our website at clopaydoor.com/green

WINDOW OPTIONS

Our windows add natural light to your garage while adding curb appeal to your home. All Clopay window frames are UV-protected and are color matched to our prefinished door colors. Window frames screw in from the inside for easy glass replacement or to change designs.

DECORATIVE WINDOWS -

Clopay's decorative windows are created to complement many home styles. Short windows are 19-1/2" x 12" and long windows are 40-1/2" x 12".

on These Models

T42S* T52L T42L T51S* T41S* T51L T41L 1500* T52S* 76V

Wrought Iron Series (Acrylic)



Orleans Short



Orleans Long

Ashford® Short Ashford® Long



Trenton® Long



Carlisle® Short

Leaded Series (Glass)






Carlisle® Long



Brilliance® Series (Glass)





DECORATIVE INSERT SERIES WINDOWS

UV-protected cellular plastic insert designs snap into either the inside or outside of the window frame for easy cleaning or to change designs. Windows are offered in single strength, double strength, acrylic, obscure or insulated glass. Short windows are 19-1/2" x 12" and long windows are 40-1/2" x 12".

Available on These Models

T42S* T52I T42I T51S* T41S* T51L T41L 1500* T52S* 76V



























Kristin® Short

Trenton® Short























Obscure





Clear





Frosted



Sunset 605



frosted, obscure and rain designs. Clear acrylic also available.

Short windows not available on long panel doors.

*Panel emboss may not align on long window with short panels. Some size limitations apply.

or petroleum products to clean acrylic. Please visit clopaydoor.com/acrylic for complete details

† Shown with clear glass. Acrylic and obscure glass optional.

Acrylic windows require special cleaning. Never use products that contain ammonia

Windows are available single pane or insulated in clear,